NOKIA Financial and operational highlights in Q2 2022

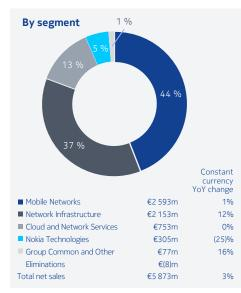
"I am pleased to say we continued to execute well in the second quarter. We improved net sales growth to 3% in constant currency despite ongoing supply chain constraints. We delivered another quarter of robust profitability with a 12.2% comparable operating margin, slightly down year-on-year due to timing effects of contract renewals in Nokia Technologies and a one-off software deal last year. Excluding these factors, we can see continued strong improvement in the underlying profitability of the business."

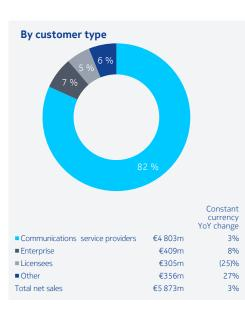
Pekka Lundmark, President and CEO

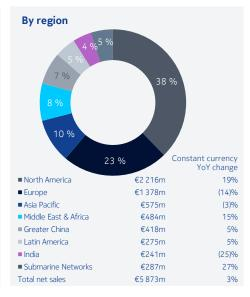
Financial highlights



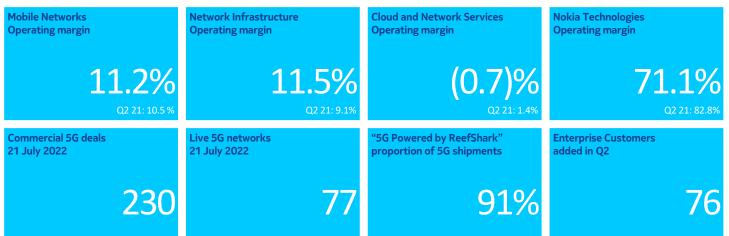
Net sales







Business and operational highlights



Disclaimer: Nokia presents financial information on reported, comparable and constant currency basis. Comparable measures presented in this document exclude intangible asset amortization and other purchase price fair value adjustments, goodwill impairments, restructuring related charges and certain other items affecting comparability. In order to allow full visibility on determining comparable results, information on items affecting comparability is presented separately for each of the components of profit or loss. Constant currency reporting provides additional information on change in financial measures on a constant currency basis in order to better reflect the underlying business performance. Therefore, change in financial measures at constant currency excludes the impact of changes in exchange rates in comparison to euro, our reporting currency. As comparable or constant currency financial measures are not defined in IFRS they may not be directly comparable with similarly titled measures used by other companies, including those in the same industry. The primary rationale for presenting business performance of Nokia. These financial measures should not be considered in isolation from, or as a substitute for, financial information presented in compliance with IFRS. Please see our complete financial report for more information on our results and financial performance as well as our operating and reporting structure

© 2022 Nokia